THE CARD

Contact



BENEFITS

- Ability to perform a secure transaction
- Increase security of credentials through authentication, data encryption, and physical contact with reader


TECH SPECS

- Most common smart card type
- Electrical contact points on the chip's exterior
- Points are physically contacted by a device inside the reader

APPLICATIONS

- Used globally in the financial industry to perform credit card and debit card transactions
- Government agencies: badges with contact chips increase logical access, including dual authentication
- Higher education payment cards and logical access, such as time and attendance, cafeteria meal plans and library priviledges

Contactless



BENEFITS

- Fast, easy and secure
- Secure, card and device are embedded with multiple layers of security
- Capabilities for future expansion

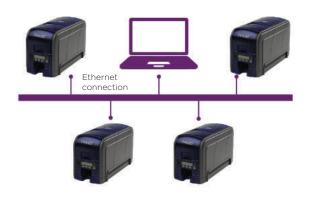
TECH SPECS

- Communicates using radio frequency (RFID)
- Facilitated between an antenna in the card and a proximity coupler in the reader
- Card held up to the exterior of the reader at a certain distance

APPLICATIONS

- Read-only: proximity card for building access
- Read-write: physical access and logical access, secure network logon, digital signature, encryption of IT infrastructures
- Transportation, digital enterprises, retail, education, financial, identity authorization

CONNECTIONS



TECH SPECS

- The printers are part of a network that can be accessed by any PC residing on the network
- Through the network, all commands are sent to the smart card module and printer from the PC

BENEFITS

- Provides a more secure network environment
- Allows for encryption of card personalization data that is sent over the network
- Complete experience for the end user

APPLICATIONS

- Typically used in financial issuance of credit and debit cards
- Allows customers with a campus environment seamless and secure communication across their network
- Often used in education markets and corporations issuing credentials

Loosely coupled solution



BENEFITS

- Local access where networking is not possible
- Ability to be backwards compatible with previous applications using Entrust Datacard™ loosely coupled encoders

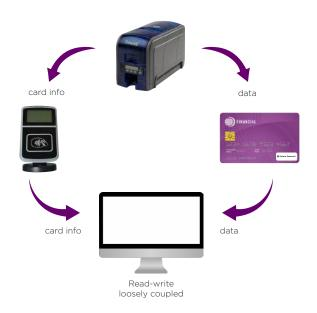
TECH SPECS

- Printer has two connections to the PC
- "Printer" connection delivers commands for card movement, magnetic stripe operation, and printing
- "Reader" connection is exclusively designed for smart card reader/chip commands
- Termed "loosely coupled" because the printer and reader connections operate independently

APPLICATIONS

- Required for customers interested in issuing ID credentials in various vertical markets
- Ideal in remote distributed issuance applications

CARD AND READER INTERACTION



CREATING A SMART CARD

- 1. Printer encodes or reads data on the smart chip and reports it back to the PC
- 2. During encoding, the card's personalization information is also reported to the reader
- 3. The reader knows to correspond that information to the data encoded
- 4. The reader reports card information to the PC

USING A CONTACTLESS SMART CARD

- 1. Card is held up to a reader that supports it
- 2. Antenna inside the card communicates with a proximity coupler inside the reader via radio frequency (125 kHz or 13.56 mHz)
- 3. Data encoded onto the chip is transferred to the reader from a certain distance

USING A CONTACT SMART CARD

- 1. Card is inserted into a contact reader
- 2. Electrical points on the chip are contacted by a device inside the reader
- 3. Data encoded onto the chip is transferred to the reader





SPECIFICATIONS AND STANDARDS

REQUIREMENTS AND COMPLIANCES

- Entrust Datacard ensures that all of its products meet globally implemented industry standards
- PC/SC (Personal Computer/Smart Card) compliant couplers prvided by Entrust Datacard include Identive (SCM), Duali, and Gemalto

EMV CAPABILITIES

- Entrust Datacard offers a wide range of encoders as an option to our card printers
- All of these printers are capable of creating cards for an EMV application
- Entrust Datacard provides a complete EMV card solution in the market, including hardware, software, supplies, and service

SOFTWARE SPECIFICATIONS

- Card personalization is controlled by a PC connection, using a driver for encoder or Software Development Kit (SDK)
- Driver for encoder is a user interface installed on the PC; best suited for non-automated, low-volume card production
- Other existing custom-made software applications require SDK as a tool to communicate with the reader
- Entrust Datacard™ Software Suite includes native support for specific card technologies